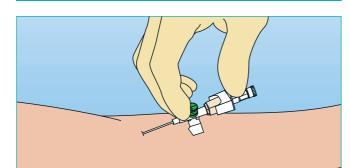


Surshield[™]Versatus[™]-WP IV catheter with injection port

Instructions for use

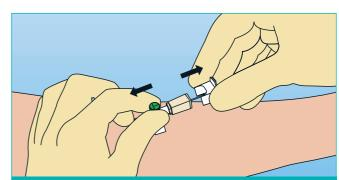
Preparation

- Prepare skin according to local policy and make sure all items are ready.
- Remove the IV catheter from the packaging and



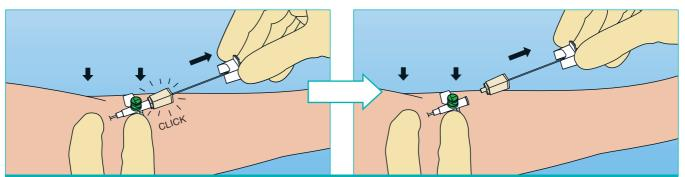
2 Venepuncture

- housing. Do not hold or touch the ivory protection
- Insert the needle into the vein using low angle and
- Lower angle and advance the catheter slightly.



3 Insertion

Thread the catheter into the vein while removing the



4 Needle removal

- Apply pressure above the catheter tip, stabilize catheter hub and remove the needle from the catheter hub. The
- **Do not** hold or touch the ivory protection cover at any moment.



We keep life flowing

• Interleuvenlaan 40, B-3001 Leuven BELGIUM • Tel. +32/16.38.12.11 • Fax +32/16.40.02.49 ®: Registered Trademark • Published by Terumo Europe N.V. www.terumo.com • www.terumo-europe.com

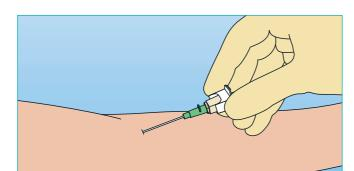


Surshield™Versatus™-S∕Surshield™Versatus™-W Straight IV catheter/IV catheter with wings

Instructions for use

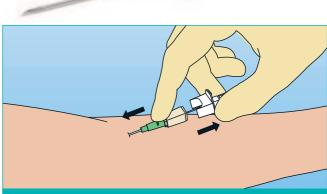
Preparation

- Prepare skin according to local policy and make sure all items are ready.
- Remove the IV catheter from the packaging and remove the cover from the needle just before use.



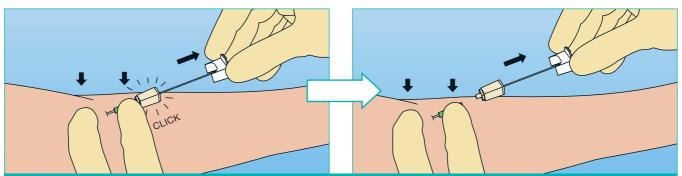
2 Venepuncture

- housing. Do not hold or touch the ivory protection
- Insert the needle into the vein using low angle and check flashback
- Lower angle and advance the catheter slightly.



3 Insertion

Thread the catheter into the vein while removing the



4 **Needle removal**

- Apply pressure above the catheter tip, stabilize catheter hub and remove the needle from the catheter hub. The
- **Do not** hold or touch the ivory protection cover at any moment.



• Interleuvenlaan 40, B-3001 Leuven BELGIUM • Tel. +32/16.38.12.11 • Fax +32/16.40.02.49 ®: Registered Trademark • Published by Terumo Europe N.V. www.terumo.com • www.terumo-europe.com

We keep life flowing